

Investor Day

30 May 2007

Disclaimer

This document has been issued by Eurocastle Investment Limited (the "Company") and does not constitute or form part of any offer or invitation to sell or issue, or any solicitation of any offer to purchase or subscribe for, any securities of the Company, nor shall any part of it nor the fact of its distribution form part of or be relied on in connection with any contract or investment decision relating thereto, nor does it constitute a recommendation regarding the securities of the Company.

The information in this document has not been legally verified.

No reliance may be placed for any purposes whatsoever on the information contained in this document or on its completeness. No representation or warranty, express or implied, is given by or on behalf of the Company or any of its directors, officers or employees or any other person as to the accuracy or completeness of the information or opinions contained in this document and no liability whatsoever is accepted by the Company or any of its members, directors, officers or employees nor any other person for any loss howsoever arising, directly or indirectly, from any use of such information or opinions or otherwise arising in connection therewith.

This document and its contents are confidential and may not be reproduced, redistributed or passed on, directly or indirectly, to any other person or published, in whole or in part, for any purpose. This document is only addressed to and directed at persons (i) who have professional experience in matters relating to investments falling within Article 19(5) of the Financial Services and Markets Act 2000 (Financial Promotion) Order 2005, as amended (the "Order") (ii) qualified investors falling within Article 49(2)(a) to (d) of the Order, (iii) to whom it may otherwise lawfully be communicated (all such persons together being referred to as "relevant persons"). This document must not be acted on or relied on by persons who are not relevant persons.

Neither this document nor any copy of it may be taken or transmitted into the United States of America, its territories or possessions or distributed, directly or indirectly, in the United States of America, its territories or possessions or to any US person, save to persons reasonably believed to be qualified institutional buyers (QIBs)(as defined in Rule 144A under the US Securities Act of 1933 as amended ("Securities Act")) or accredited investors (as defined in Reg D under the Securities Act) who are also qualified purchasers or knowledgeable employees (as defined pursuant to the US Investment Company Act of 1940, as amended). Neither this document nor any copy of it may be taken or transmitted into Australia, Canada or Japan or to Canadian persons or to any securities analyst or other person in any of those jurisdictions. Any failure to comply with the foregoing restrictions may constitute a violation of United States of America, Australian or Japanese securities law. The securities of the Company have not been and will not be registered under the applicable securities laws of the United States of America, Canada, Australia or Japan and, subject to certain exceptions, may not be offered or sold within the United States, Canada, Australia or Japan or to any national, resident or citizen of the United States, Canada, Australia or Japan. The Company is not, and will not be, registered under the US Investment Company Act of 1940, as amended, and investors will not be entitled to the benefits of such Act.

Certain statements, beliefs and opinions in this document are forward-looking, which reflect the Company's or, as appropriate, the Company's directors' current expectations and projections about future events. By their nature, forward-looking statements involve a number of risks, uncertainties and assumptions that could cause actual results or events to differ materially from those expressed or implied by the forward-looking statements. These risks, uncertainties and assumptions could adversely affect the outcome and financial effects of the plans and events described herein. Forward-looking statements contained in this document regarding past trends or activities should not be taken as a representation that such trends or activities will continue in the future. The Company does not undertake any obligation to update or revise any forward-looking statements, whether as a result of new information, future events or other wise. You should not place undue reliance on forward-looking statements, which speak only as of the date of this document.

By attending the presentation to which this document relates or by accepting this document you will be taken to have represented, warranted and undertaken that: (i) you are a relevant person (as defined above); (ii) you have read and agree to comply with the contents of this notice; (iii) you will not at any time have any discussion, correspondence or contact concerning the information in this document with any of the directors or employees of the Company, or their respective subsidiaries nor with any of their suppliers, customers, sub contractors or any governmental or regulatory body without the prior written consent of the Company.



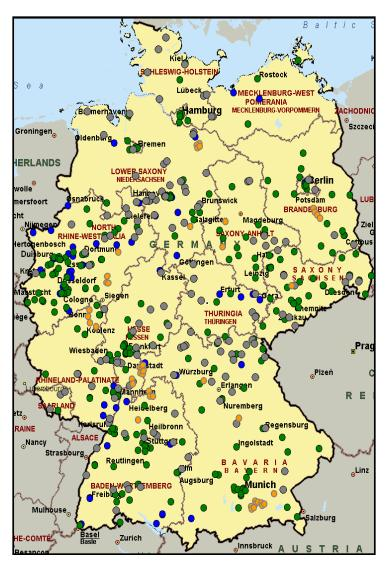
Company Overview

- One of the largest listed owners of German commercial property
 - -€5.5 billion commercial property portfolio
 - –625 properties throughout Germany
- Dedicated acquisitions and asset management team in Germany
- Strong alignment with shareholders
 - Fortress owns or controls c. €400m of ECT shares (1)











Objectives

- Our objective is to build long-term value for our shareholders
 - Increase FFO through organic and accretive growth
 - Pay out substantially all FFO over time as quarterly dividends



- Increase occupancy
- Control expenditures
- Capture rental growth

- Accretive acquisitions
- High quality real estate
- Upside potential

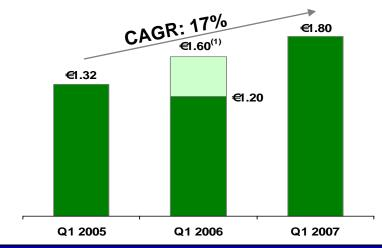


Financial Performance for Past 2 Years

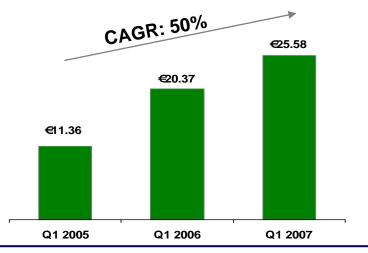
- Annualized quarterly dividend
 - Increased by 36%
 - CAGR of 17%

- Book value per share
 - Increased by 125%
 - CAGR of 50%

Annualized Dividend per Basic Share



Book Value per Basic Share





ECT German Property Portfolio



Summary

Value: € 5.5 billion

Properties: 625

Area: 2.5 million m²

Avg. Lease: 6.4 years

Occupancy: 86.8%

Gross Rent: € 325.7 million

Yield: 5.5%

Total Value by Federal State

(Gross Value in million)

8 - 40

40 - 300

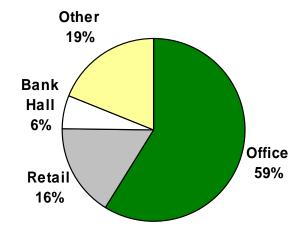
300 - 1,822



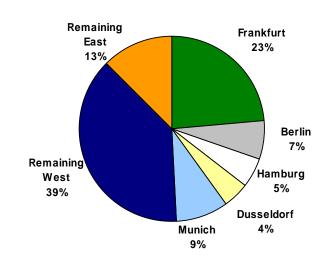
ECT German Property Portfolio

- Focus in major markets
- Predominantly Class A office

Portfolio by Use



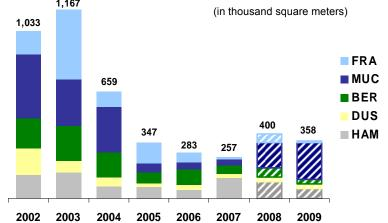
Portfolio by Location



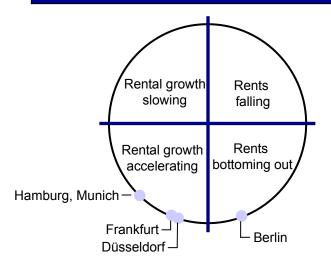
German Commercial Property Market

- German office market recovering
- Historically low construction pipeline
- Increasing take-up since 2005
- Accelerating rental growth

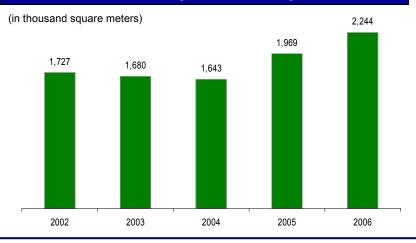
Speculative Construction Pipeline Top 5



Property Clock – German Office



Office Space Take-Up





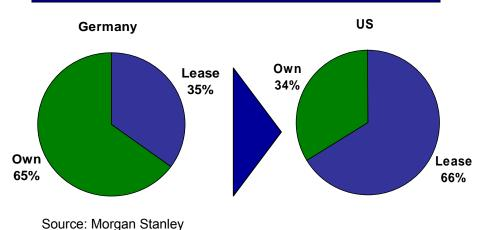
Increasing Supply

- €28 billion to date in 2007 vs.
 €50 billion in 2006
- Continued trend of corporate balance sheet restructuring

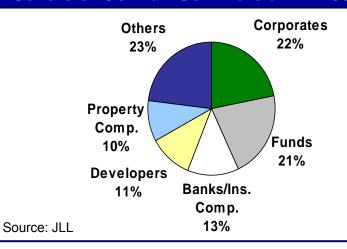
Transaction Volume 2005 - 2007 (€ in billions) Estimate €28 Actual

Source: Atis Real & Company Sources

Corporate RE Ownership Germany vs. U.S.



Sellers of German Commercial RE 2006





Eurocastle 2007 Highlights

- Dividend
 - Raised to €0.45 per share
- Portfolio
 - Closed MARS acquisition at the end of February
 - 56 properties for €2.1 billion
- Asset Management
 - Sold 78 non-core properties for €325 million⁽¹⁾
 - 9% premium to year end carrying value
 - €26 million net realized gain, for €0.40 per share
- Leasing
 - Signed 126 new leases for 38,500 square meters

First Quarter 2007 Results



Key Performance Indicators

50% Quarterly Dividend per Share €0.45 per share from €0.30 per share for Q1 2006

26% Quarterly FFO per Share €0.44 per share from €0.35 per share for Q1 2006



Income

175% Rental Income €66 million from €24 million for Q1 2006

65% Interest Income
€33 million
from €20 million for Q1 2006



Balance Sheet

Total Asset 40% €8.0 billion from €5.7 billion at Q4 2006

67% Commercial Property €5.5 billion from €3.3 billion at Q4 2006

3.4% **€25.58** from **€24.73** at Q4 2006



German Corporate Tax Reform

Major Tax Law Changes

- Tax reform 2008
- Reduction of corporate tax rate from 25% to 15%
- Tax deductibility of interest expense limited at 30% of EBITDA
- But, "escape clause" allows full tax deductibility of interest expense if leverage of German subsidiaries is approximately equal to or less than the consolidated group leverage

Impact on Eurocastle

- Eurocastle is likely to benefit from escape clause
- Certain shareholder loans will be converted into equity
- Effective current tax rate could increase to 3% - 5%



German REIT Legislation

			- 41	_
ш	ro	62	CT	
чп	LU		IJЫ	

- Tax efficient structure, no withholding tax
- Pay out majority of FFO

- Ability to use higher leverage
- No conversion cost

Potential for G-REIT subsidiary

G-REITs

- Withholding tax of up to 26.375%
- Dividend payout significantly reduced – depreciation is nondistributable
- Leverage limited at 55%
- High conversion costs
 >RETT of 3.5% / 4.5% (Berlin) on
 IFRS property value
 - >CGT on transferred assets
- Favorable tax treatment for some vendors through 2009



Near Term Goals

- PORTFOLIO OCCUPANCY
 - Increasing from 87% to stabilized occupancy of 93% during 2008
 - Office occupancy from 84% to 92%
- ACQUISITIONS
 - Add €2 billion of new German commercial property during 2007
- LISTING
 - Frankfurt Stock Exchange beginning in June 2007



Illustrative Example – Growth

Illustrative Calculation of Quarterly FFO per Share Growth

